

DESIGN AND CONSTRUCTION



20mm Stone Bench top to Kitchen and Bathrooms

CABINETRY

Choose from a wide range of designer Laminex colours of cabinetry and handles

SPLASHBACK

Choose from more than 30 patterns and up to 600x600 porcelain tiles

BULKHEADS

Included above the overheads to make the complete look for kitchen

DUCTED OUT RANAGEHOOD

Reduced smell of cooking inside the house

POT DRAWER

Provision for microwave with pot drawer below included (design specific)



FISHER & PAYKEL

APPLIANCES





90cm externally ducted Rangehood



COOKER

90cm Freestanding Dual Fuel Cooker

STONE RANGE



KITCHEN MIXER TAP






YSW2508-06

YSW2217-07

YSW3015-06

YSW2508-07



KITCHEN SINK



Stainless steel overmount double sink



Free upgrade: Stainless steel overmount TWMPS740

BATHROOM FIXTURES

Master Ensuite Shower with Rain head & Shower rose



All Bathrooms Shower rail Chrome finish



Bellevue

BATHTUB



Decina Bambino BA1510W



Renovator MK II BT1525MK2

SHOWER / BATH MIXER & SPOUT








Nero Dolce 3630 single



Nero Dolce 3686W BK round toilet roll holder – Chrome



Frameless polished edge mirror



SHOWER

450x450mm tiled niche to shower compartment and square tiled floor waste to ALL wet area.



Exhaust fan (externally ducted) over shower compartment

VANITY UNIT

20mm stone bench top to modern vanity units with soft close portrait doors, choose from a wide range of laminate colours and designer handles.

TOILETBack to wall Toilet Suite with soft close seat



Dual Flush Soft Close N117T

Dual Flush Soft Close N106T





BASINS



BASINS MIXER







Pop-up waste



Dolce Basin Mixer YEW2508-02



LAUNDRY FIXTURES







45L Aluminum Laundry trough

Nero sink mixer chrome YSW2508-07

Olswell ¼ turn washing machine taps inside cabinet









Choose from a wide range of ceramic wall tiles with floor tiles and skirting tiles throughout

FRONT ENTRY DOOR





PMAD 104

PMAD 106





ENTRY DOOR FURNITURE



Gainsborough Free Upgrade Trilock

MLNX5 Digital Lock

GARAGE REAR and LAUNDRY DOOR FURNITURE





Gainsborough G4 Villa

Gainsborough Tradepro





ROOFING - COLOURBOND



ROOFING - TILES



GARAGE DOOR

Slimline



Glacier

Ranch





Panel lift door with motor 2x hand & 1x wall remote controllers

GARAGE COLOUR RANGE









EXTERNAL WALL

Austral Bricks builder's range 230x76x110 face bricks to ground floor (as indicated on plan)



James Hardie Fine Texture cladding to first floor (as indicated on plan)



Powder coated aluminum balustrade to Balcony





Clear glazed Aluminium frame windows and sliding doors with key lock and flyscreen to all window openings (as indicated on plan)





STAIRS



MDF Type 1A Carpet grade to stringers, treads and riser.



1200mm high dwarf wall to both flight and first floor.







Painted wall mounted handrail to both flights.

INTERNAL FIXTURES









d/Bevelled Square

68x11mm pine skirtings and 68x11mm pine architraves throughout.



Robes with aluminum framed vinyl sliding doors (White Birch, Glacier or Chalk) including melamine shelf and chrome hanging rail





Adel Level with round rosette



Colton Knob with round rosette



Bela Level with square rosette

Gainsborough Tradepro passage set with 65mm round or square rosette (privacy sets to Bedroom 1, Bathroom, Ensuites, Powder and WC)





Door-stop



Wet areas door-stop

Corinthian PMDF

Electrical



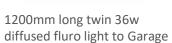


Clipsal double power points and LED downlights with

Iconic switches (as per standard electric layout).









1x external light point



Rheem 26L continuous flow gas hot water system



Clipsal Photoelectric surface mounted Smoke detectors



2x TV points, 1 x Data/Telephone point and 1x TV antenna



Bayside Calypso 122cm 3Blade Fan in White / Black ceiling fans to Bedrooms and Alfresco



RCD safety switches (earth leakage detector)



NBN fiber optic installation ready for connection

